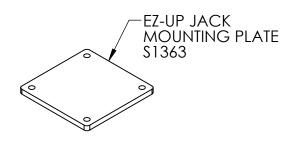
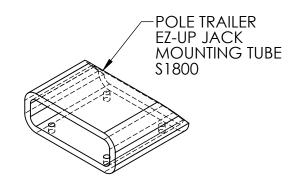
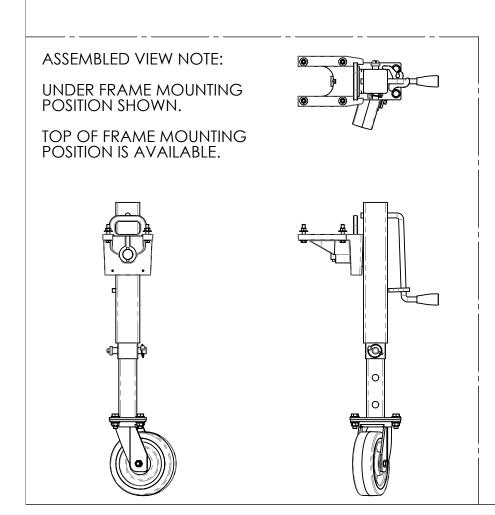
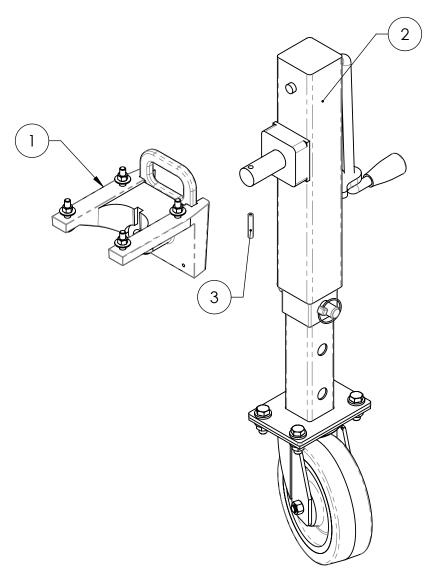
ITEM NO.	PART NUMBER	DESCRIPTION	QTY.
1	19495	EZ-UP BRONZE SWIVEL BASE W/ HANDLE	1
2	17893	10K Jack w/ Swivel Shank & Caster	1
3	15611	5/16"x1 3/4" HD SST Coil Spring Pin	1









MODEL SHOWN IS: 17754 - 10K EZ-UP JACK COMPLETE W/ CASTER

INSTALLATION INSTRUCTIONS

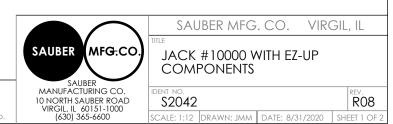
- 1 CHOOSE ONE OF THE FOLLOWING:
 - A WELD \$1363 FRAME MOUNTING PLATE TO TOP OR BOTTOM. IF GROUND TO FRAME BOTTOM IS 20" OR MORE, BOTTOM MOUNT IS RECOMMENDED.
 - B WELD \$1800 FRAME MOUNTING TUBE TO FRAME BOTTOM 9" FROM HITCH PLATE TO FRONT OF MOUNTING TUBE FOR POLE TRAILERS.
- 2 INSTALL THE BRONZE SWIVEL ASSEMBLY TO THE FRAME MOUNTING PLATE/TUBE WITH THE FASTENERS SHOWN.
- 3 LEVEL TRAILER AND EXTEND JACK TO MIDDLE OF ITS CRANK-ABLE RANGE.
- 4 SET DROP LEG IN HOLE THAT LOCATES JACK FOOT CLOSEST TO GROUND LEVEL.

NOTE FOR POLE AND PRC TRAILERS:

USE UNDER FRAME MOUNT WITH OR WITHOUT A CASTER

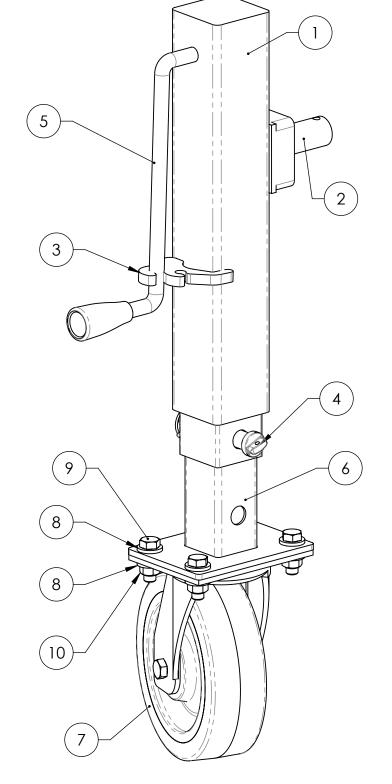
ALL OTHER TRAILERS:
IF WORK ORDER CALLS FOR 17754 ASSEMBLY W/ CASTER
USE OVER FRAME MOUNT

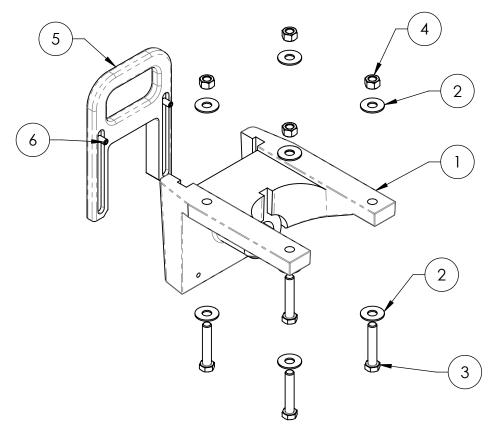
SEE SUBSEQUENT SHEET FOR ADDITIONAL DETAILS



Information on this print is of proprietary nature and is not to be copied. This design is the property of Sauber Mfg. Co

17893 BOM Table			
ITEM NO.	PART NUMBER	DESCRIPTION	QTY.
1	15620	10K lb Jack, Drop Leg	1
2	10476	Round Swivel Shank Weldment	1
3	15489	8K & 10K Jack Handle Clip	1
4	17148	DROP LEG JACK KEEPER PIN	1
5	17863	UPPER CRANK & GEAR SET - 10K JACK	1
6	19917	19917 Galv Drop Leg w/ Caster Plate for 17149 10K Jack - S3973	1
7	10421	8" X 2" Swivel Caster	1
8	15012	1/2 SAE High Strength Flat Washer	8
9	11006	1/2-13 X 1 1/2 Hex HD GR8 YZ	4
10	11003	1/2-13 Top Lock Nut Gr C	4





19495 BOM Table				
ITEM NO. PART NUMBER		DESCRIPTION	QTY.	
1	10489	EZ-UP Jack Swivel Base - Machined.	1	
2	10549	Flat Washer 3/8 - 18-8	8	
3	10751	3/8-16 X 2 Hex HD 18-8	4	
4	10757	3/8-16 Nut 18-8	4	
5	10483	EZ-UP HANDLE W/ SET SCREWS	1	
6	10972	1/4-20x1/2 Socket Set Screw - 18-8	2	



SAUBER MFG. CO. VIRGIL, IL

JACK #10000 WITH EZ-UP COMPONENTS

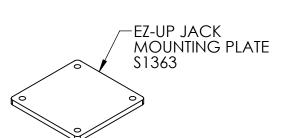
| DENT NO. | REV. | RO8 | SCALE; 1:12 | DRAWN; JMM | DATE; 8/31/2020 | SHEET 2 OF 2

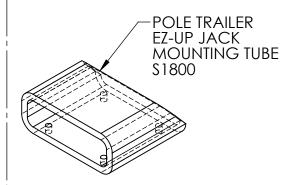
Information on this print is of proprietary nature and is not to be copied. This design is the property of Sauber Mfg. Co.

ITEM NO.	PART NUMBER	DESCRIPTION	QTY.
1	19495	ez-up bronze swivel base w/ handle	1
2	15562	10K Jack w/ Swivel Shank & 10" Drop Leg, Painted, With Swivel.	1
3	15611	5/16"x1 3/4" HD SST Coil Spring Pin	1

PLATE - \$2837

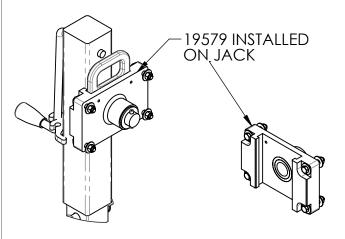
USE ONLY WITH 19580 JACK ASY





19580 CENTER MOUNT JACK ASSEMBLY:

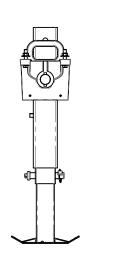
REPLACE (1) WITH THE MODEL SHOWN BELOW. USE MOUNTING PLATE \$2837 SHOWN TOP OF PAGE. ASSEMBLED VIEW SHOWN BELOW.

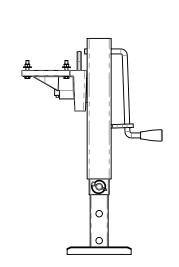


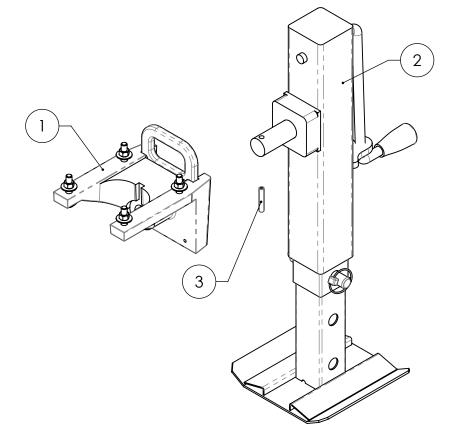
ASSEMBLED VIEW NOTE:

UNDER FRAME MOUNTING POSITION SHOWN.









MODEL SHOWN IS: 17189 - 10K EZ-UP JACK COMPLETE W/ SANDSHOE

INSTALLATION INSTRUCTIONS

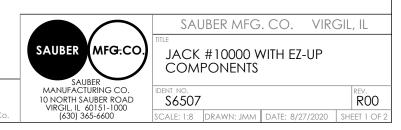
- 1 CHOOSE ONE OF THE FOLLOWING:
 - A WELD \$1363 FRAME MOUNTING PLATE TO TOP OR BOTTOM. IF GROUND TO FRAME BOTTOM IS 20" OR MORE, BOTTOM MOUNT IS RECOMMENDED.
 - B WELD \$1800 FRAME MOUNTING TUBE TO FRAME BOTTOM 9" FROM HITCH PLATE TO FRONT OF MOUNTING TUBE FOR POLE TRAILERS.
 - C WELD S2837 FRAME MOUNTING PLATE TO OUTER VERTICAL FACE
- 2 INSTALL THE BRONZE SWIVEL ASSEMBLY TO THE FRAME MOUNTING PLATE/TUBE WITH THE FASTENERS SHOWN.
- 3 LEVEL TRAILER AND EXTEND JACK TO MIDDLE OF ITS CRANK-ABLE RANGE.
- 4 SET DROP LEG IN HOLE THAT LOCATES JACK FOOT CLOSEST TO GROUND LEVEL.

NOTE FOR POLE AND PRC TRAILERS:

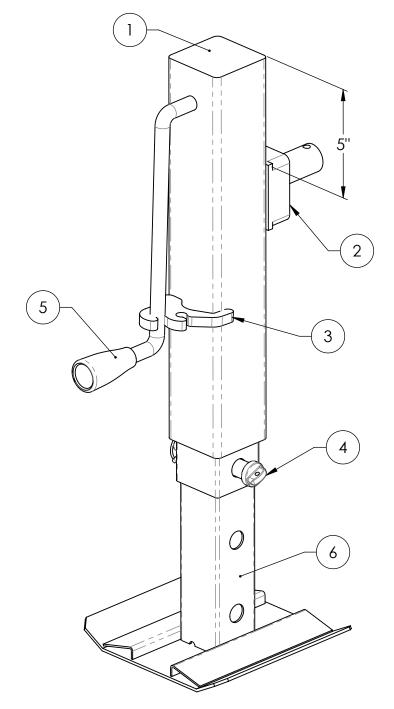
USE UNDER FRAME MOUNT WITH OR WITHOUT A CASTER

ALL OTHER TRAILERS:
IF WORK ORDER CALLS FOR 17754 ASSEMBLY W/ CASTER
USE OVER FRAME MOUNT

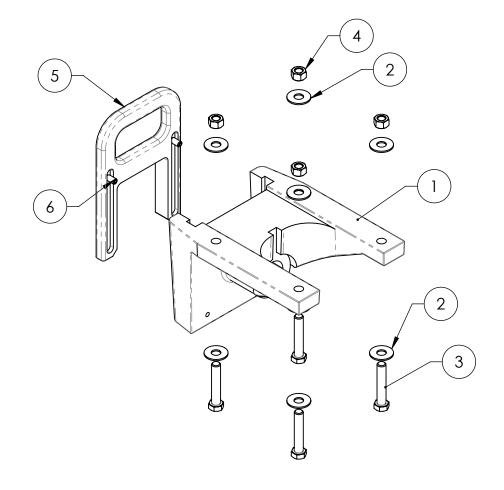
SEE SUBSEQUENT SHEET FOR ADDITIONAL DETAILS



Information on this print is of proprietary nature and is not to be copied. This design is the property of Sauber Mfg. Co

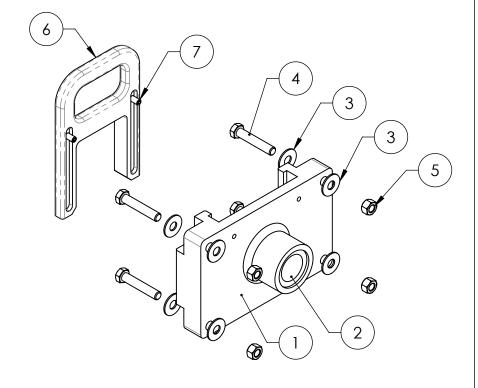


	15562 BOM Table			
ITEM NO.	PART NUMBER	DESCRIPTION	QTY.	
1	15620	10K lb Jack, Drop Leg	1	
2	10476	Round Swivel Shank Weldment	1	
3	15489	8K & 10K Jack Handle Clip	1	
4	17148	DROP LEG JACK KEEPER PIN	1	
5	17863	UPPER CRANK & GEAR SET - 10K JACK	1	
6	17149	DROP LEG W/ SAND SHOE	1	



	19495 BOM Table (TOP/BOTTOM MOUNT)		
ITEM NO.	PART NUMBER	DESCRIPTION	QTY.
1	10489	EZ-UP Jack Swivel Base - Machined.	1
2	10549	Flat Washer 3/8 - 18-8	8
3	10751	3/8-16 X 2 Hex HD 18-8	4
4	10757	3/8-16 Nut 18-8	4
5	10483	ez-up handle w/ set screws	1
6	10972	1/4-20x1/2 Socket Set Screw - 18-8	2

SOLD SEPERATELY FROM 19495



		-		
19579 BOM Table (CENTER MOUNT)				
PART NUMBER	DESCRIPTION	QTY.		
19574	19574 Fabricated AL Center Mount Swivel Base Weldment	1		
12364	Oillite Bushing 1.25"IDx1.75"ODx2"L-NF	1		
10549	Flat Washer 3/8 - 18-8	8		
10751	3/8-16 X 2 Hex HD 18-8	4		
10757	3/8-16 Nut 18-8	4		
10483	EZ-UP HANDLE W/ SET SCREWS	1		
10972	1/4-20x1/2 Socket Set Screw - 18-8	2		
	PART NUMBER 19574 12364 10549 10751 10757 10483	PART NUMBER DESCRIPTION 19574 19574 Fabricated AL Center Mount Swivel Base Weldment 12364 Oillite Bushing 1.25"IDx1.75"ODx2"L-NF 10549 Flat Washer 3/8 - 18-8 10751 3/8-16 X 2 Hex HD 18-8 10757 3/8-16 Nut 18-8 10483 EZ-UP HANDLE W/ SET SCREWS		

SOLD SEPERATELY FROM 19579



SAUBER MFG. CO. VIRGIL, IL JACK #10000 WITH EZ-UP COMPONENTS

SAUBER MANUFACTURING CO. 10 NORTH SAUBER ROAD VIRGIL, IL 60151-1000 (630) 365-6600

ROO \$6507 SCALE: 1:12 | DRAWN: JMM | DATE: 8/27/2020 | SHEET 2 OF 2

Information on this print is of proprietary nature and is not to be copied. This design is the property of Sauber Mfg. Co.